



ASSEMBLY INSTRUCTIONS

ITEM#: BS20282L/BS20282LB
SKU# 810452032/810498109

EAGLE BROOKE ALL-WEATHER WICKER CUSHIONED DEEP SEATING LOVESEAT

Need help? We are here for you! 1-800-730-5292 Toll Free
Call us between 9:00am--4:00pm Eastern Time Monday through Friday

WARNINGS:

- ★ SEPARATE AND IDENTIFY ALL OF THE PARTS, MAKING SURE THAT YOU HAVE ALL OF THE PARTS LISTED.
- ★ IF YOU DO NOT LOCATE ALL OF PARTS LISTED, INSPECT THE PACKING MATERIAL FOR SMALL PARTS THAT MAY HAVE BECOME SEPARATED DURING SHIPMENT.
- ★ DO NOT DISCARD ANY OF THE PACKAGING UNTIL YOU HAVE CHECKED THAT YOU HAVE ALL OF THE PARTS AND FITTINGS REQUIRED.
- ★ **USE THE CORRECT BOLTS AS INDICATED. ALL BOLTS SHOULD BE HAND TIGHT UNTIL THE COMPLETE PIECE IS ASSEMBLED (THIS WILL MAKE THE ASSEMBLY PROCESS MUCH EASIER). ONCE THE PIECE IS FULLY ASSEMBLED, THEN GO BACK AND TIGHTEN ALL BOLTS WITH PROVIDED TOOL.**
- ★ KEEP CHILDREN AWAY DURING ASSEMBLY. THIS ITEM CONTAINS SMALL PARTS THAT CAN BE SWALLOWED BY CHILDREN. CHILDREN SHOULD ALWAYS BE UNDER DIRECT ADULT SUPERVISION WHILE USING THIS PRODUCT.
- ★ IF YOU EXPERIENCE ANY DIFFICULTY DURING ASSEMBLY OR IF ANY PARTS ARE MISSING OR DAMAGED, CALL THE HELP LINE AT 1-800-730-5292 BEFORE RETURNING THIS ITEM TO THE STORE.
- ★ PROVIDE THE FOLLOWING INFORMATION WHEN CALLING:
 - 1- MODEL NUMBER OF THE PRODUCT.
 - 2- PART NUMBER AND MATERIAL CODE OF THE PART FROM THE PARTS LIST.
- ★ MOST PROBLEMS CAN BE RESOLVED WITHOUT RETURNING THIS PRODUCT TO THE RETAILER.
- ★ LOVESEAT IS FOR SITTING PURPOSES ONLY. STANDING ON OR MISUSE OF LOVESEAT MAY RESULT IN DAMAGE OR INJURY. NOT INTENDED FOR COMMERCIAL USE. WEIGHT LIMIT IS 500 LBS (227 KG).
- ★ RETAIN THESE ASSEMBLY INSTRUCTIONS FOR FUTURE REFERENCE.

MAINTENANCE:

- The cushion covers may be washed only by using mild soap and water or a commercial foaming upholstery cleaner if necessary. If washed, rinse well and hang to dry. Do not machine wash or dry.
- We recommend the use of furniture covers (sold separately) when the chair is not in use.
- In order to prolong the life and beauty of your chair, we recommend that it be stored in a dry and protected area during off season periods.

Warranty

- This product is covered by Sunbay Company Ltd with one-year limited warranty.
- Proof of purchase (dated register receipt) is required for warranty claims.
- It remains the customer's responsibility for freight and packing charges to and from the service center.

STOP!

Missing A Part?

No Need To Go Back To The Store!
The store where you made your purchase
does not stock parts for this item.

If you need parts,
whether they are missing or damaged.


Please e-mail:
afterservice@sunbaycompany.com

or Call Toll Free

TEL: 1-800-730-5292

between 9:00am--4:00pm
Eastern Time Monday through
Friday

PARTS LIST



A

x1

BACK ASSEMBLY



B

x1

SEAT ASSEMBLY



C

x1

LEFT ARM



D

x1

RIGHT ARM



E

x1

SUPPORT



F

x2

BACK CUSHION




G

x2

SEAT CUSHION

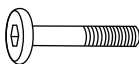
HARDWARE LIST



H

x10

BOLT M6*35



I

x2

BOLT M6*65



J

x16

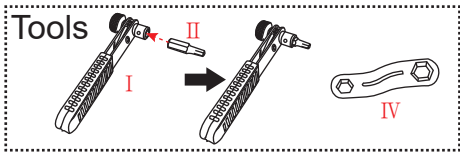
WASHER



K

x4

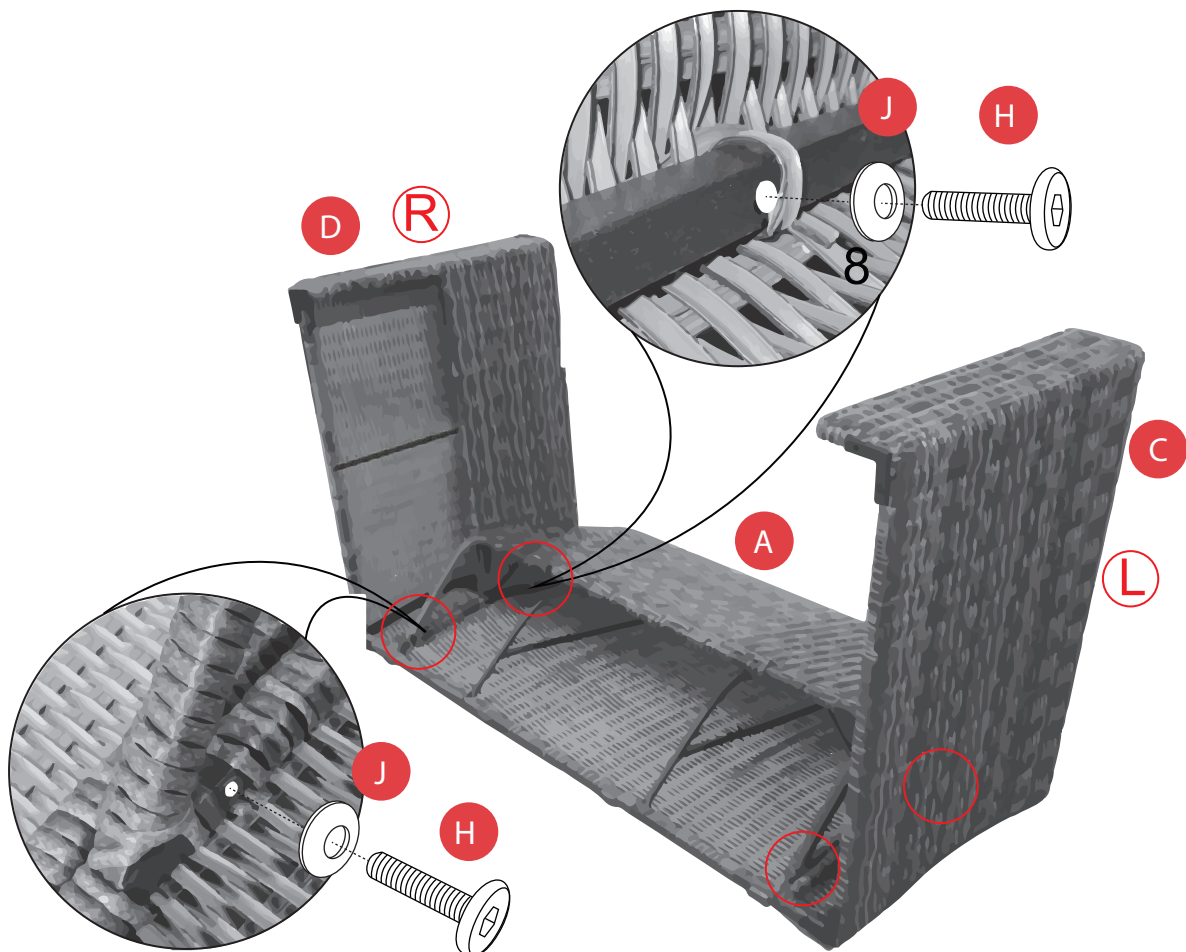
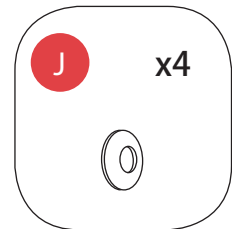
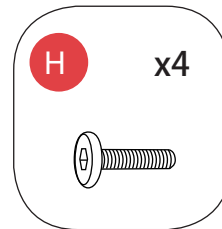
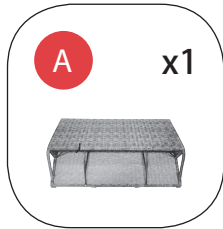
JAM NUT M6*1.0



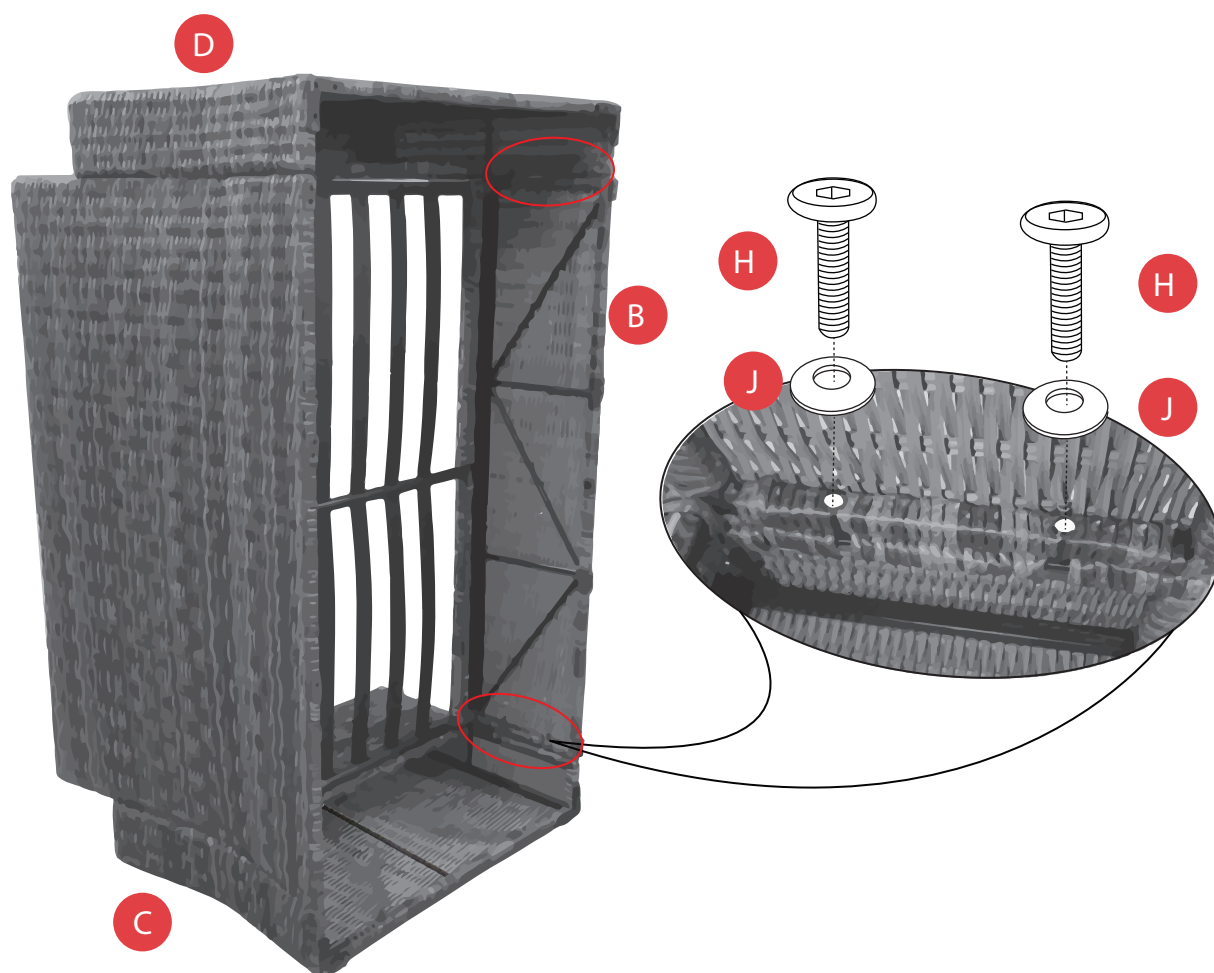
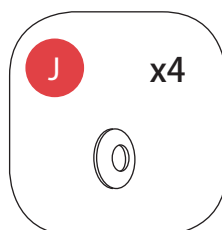
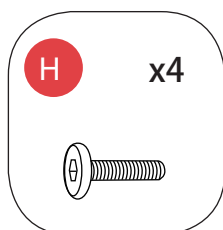
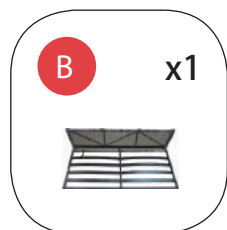
STEP 1

Attention:

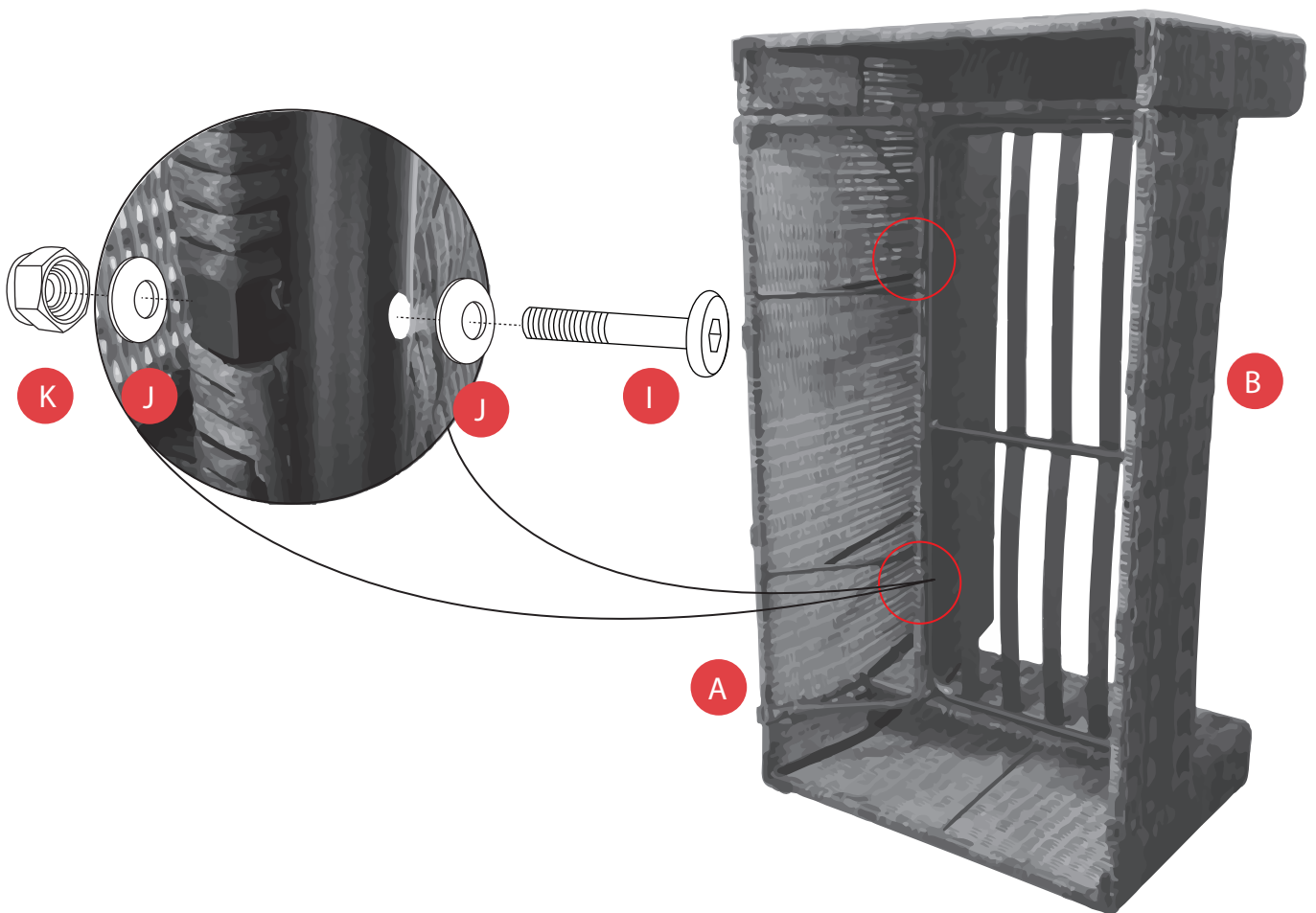
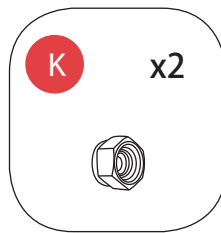
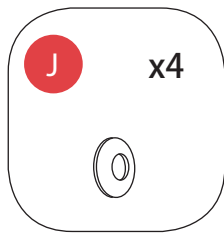
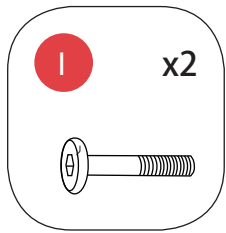
Make sure that each bolt needed for all steps matches the corresponding figure to ensure proper assembly.



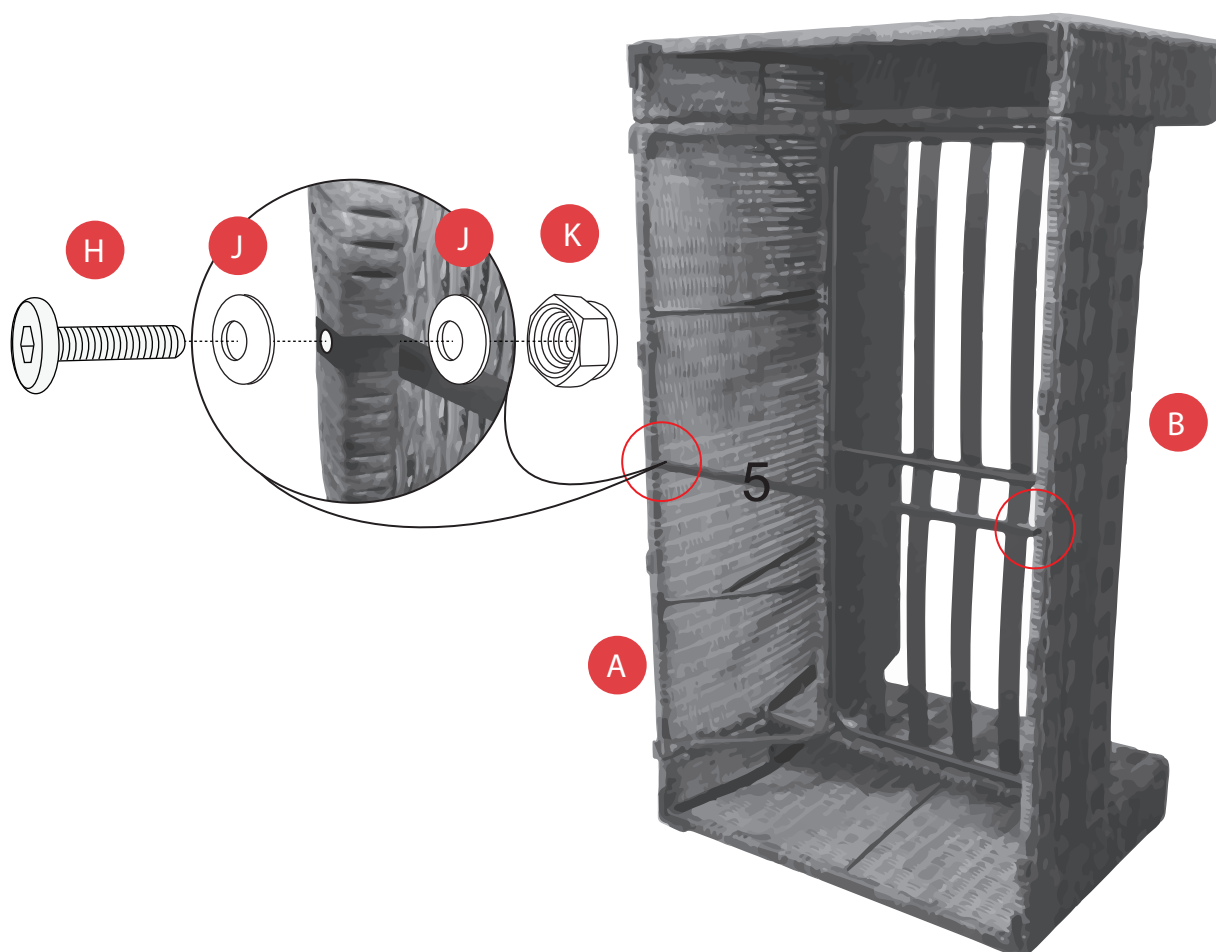
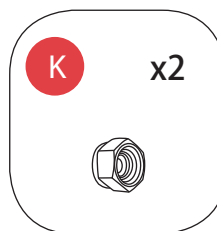
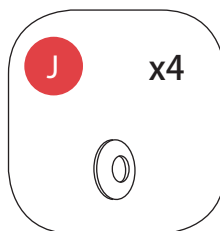
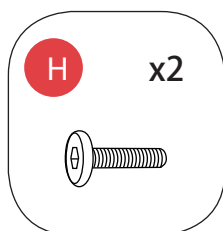
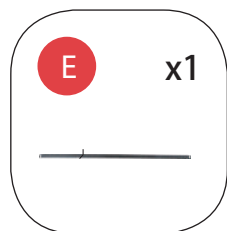
STEP 2



STEP 3



STEP 4



STEP 5

